

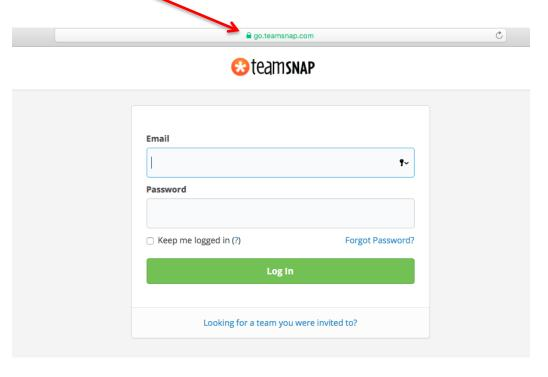
TEAMSNAP - REGISTRATION RECEIPT INSTRUCTIONS

Receipts are only available for ONE year from the date registration was completed

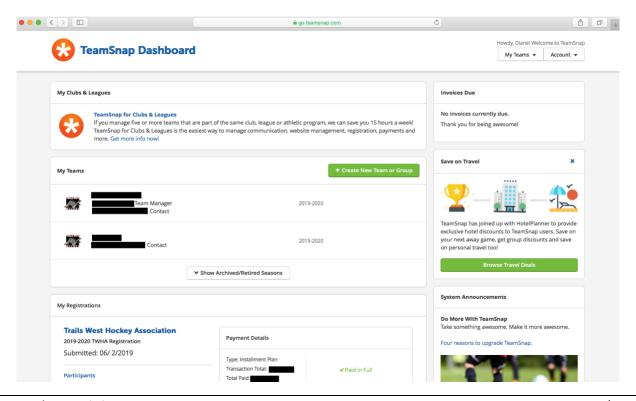
To print a receipt for your Trails West Hockey Association Registration, please follow these simple steps:

STEP 1 = Login to your TeamSnap Account on the DESKTOP (web) version of TeamSnap (not mobile app):

IMPORTANT: This must be the person who registered the player.

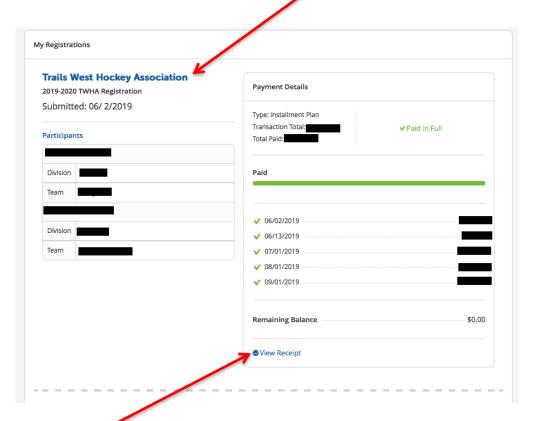


STEP 2 = Your TeamSnap Dashboard will appear:



Trails West Hockey Association Page | 1

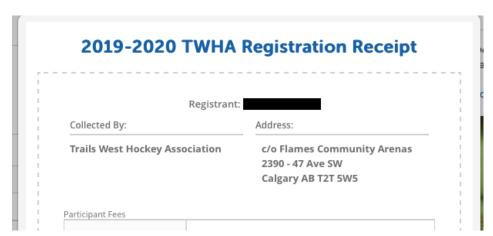
STEP 3 = Scroll down the Dashboard to My Registrations and look for "Trails West Hockey Association":



STEP 4 = Click on "View Receipt"

STEP 5 = The TWHA Registration Receipt should appear in a pop-up window:

<u>Tip</u>: ensure that pop-ups are enabled



STEP 6 = Scroll to the bottom of the receipt screen and click "Print Receipt":



STEP 7 = Print the receipt using your printer dialogue menu

Note: It can take a few minutes for the print preview to populate so be patient.

If you are still experiencing issues with accessing/printing your registration receipt, please do not hesitate to contact me.

Diane Moffatt Administrator, TWHA Association admin@trailswesthockey.com

(22Jan20)