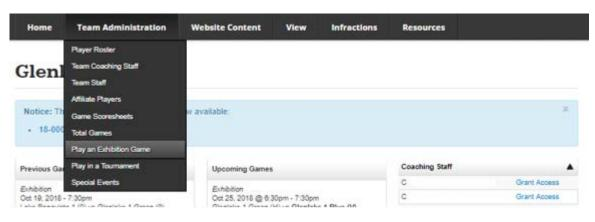
HOW TO REQUEST AN EXHIBITION GAME

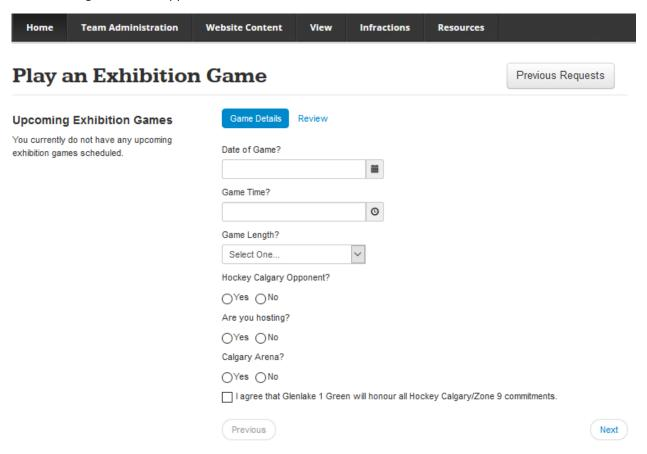
Exhibition game between two Calgary teams at a Calgary arena

NOTE: When the exhibition game involves two Calgary teams, only the home team needs to submit a request. Requests for exhibition games being played in a Calgary arena must be submitted at least 48 hours in advance of the start time of the exhibition game. This is to ensure the Referee Assignor has time to find qualified officials for your game.

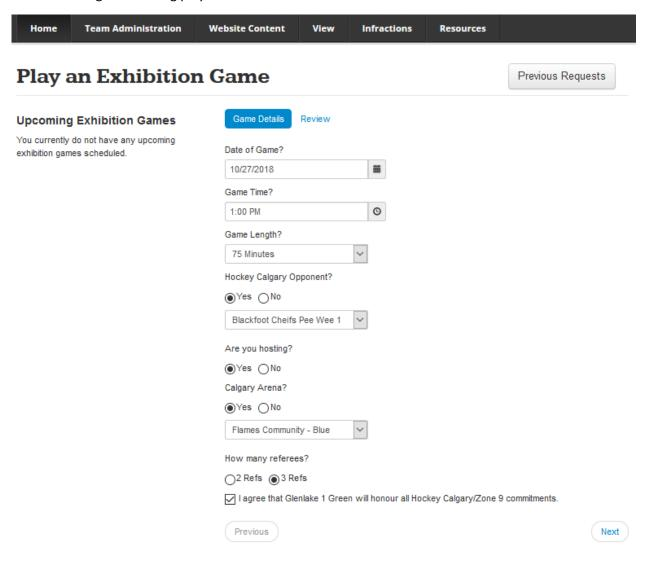
Go to Team Administration > Play an Exhibition Game:



The following screen will appear:



Enter the game details, you will notice boxes with drop down lists appear for you so select your opponent and the arena the game is being played in.

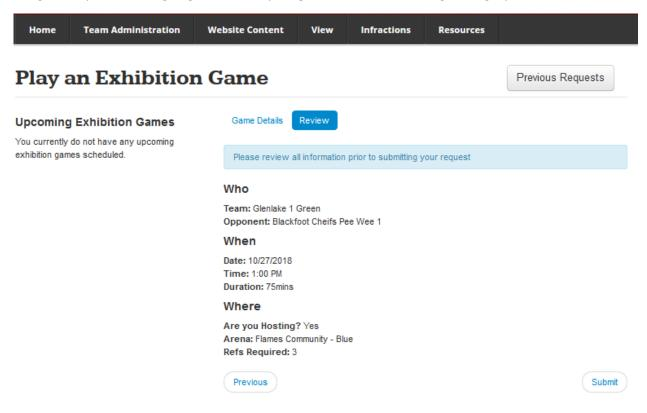


By agreeing to honour all Hockey Calgary/Zone 9 commitments, you confirm that your participation in this game will not conflict with a league game already scheduled for your team. If you submit a request for a date during the seeding round or regular season prior to the schedule being published, having an approved exhibition game does not ensure your team will not have a league game scheduled that conflicts with the exhibition game. In the event of a conflict, you will have to cancel your exhibition game.

When the game is being played in a Calgary arena you will also have the option to select 2 or 3 officials. We recommend requesting the number of officials typically assigned for your level of hockey.

Once all information has been entered, click Next.

Review the information carefully! Once you Submit, your request will be sent electronically to the Referee Assignor responsible assigning officials for your game based on either Age Category or Rink location.



If you have made an error, click Previous to make a change. If all the information is correct, click Submit and the game will appear on your dashboard:



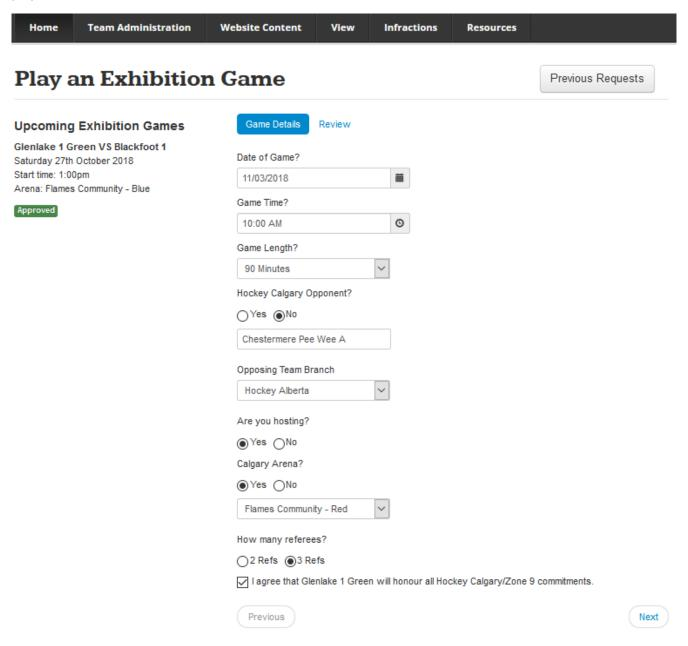
Once the Referee Assignor has officials confirmed for your game they will approve your request and the Status will change from *Pending* to *Approved* and the Coaches and Team Managers from both teams will receive an email confirming the game has been approved along with any specific instructions or conditions from the Referee Assignor.

Exhibition Game against an out of town team at a Calgary arena

NOTE: Requests for exhibition games being played in a Calgary arena must be submitted at least 48 hours in advance of the start time of the exhibition game. This is to ensure the Referee Assignor has time to find qualified officials for your game.

Go to Team Administration > Play an Exhibition Game – you will notice the exhibition game created above is now appearing on the left hand side with the Approved status.

Enter the game details, you will notice a text box appears for you to type in the name of your opponent and boxes with drop down lists appear for you so select your opponent's Branch and the arena the game is being played in.

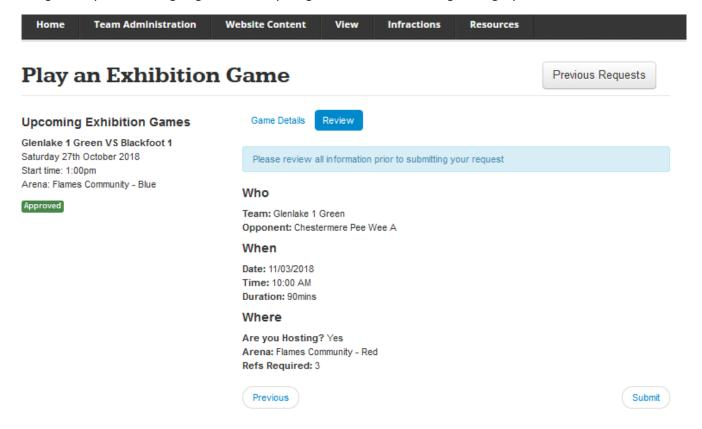


As in the example above, by agreeing to honour all Hockey Calgary/Zone 9 commitments, you confirm that your participation in this game will not conflict with a league game already scheduled for your team. If you submit a request for a date during the seeding round or regular season prior to the schedule being published, having an approved exhibition game does not ensure your team will not have a league game scheduled that conflicts with the exhibition game. In the event of a conflict, you will have to cancel your exhibition game.

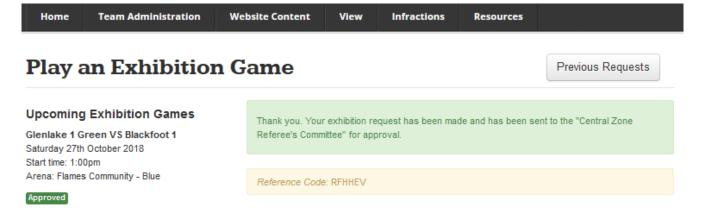
When the game is being played in a Calgary arena you will also have the option to select 2 or 3 officials. We recommend requesting the number of officials typically assigned for your level of hockey.

Once all information has been entered, click Next.

Review the information carefully! Once you Submit, your request will be sent electronically to the Referee Assignor responsible assigning officials for your game based on either Age Category or Rink location.



If you have made an error, click Previous to make a change. If all the information is correct, click Submit:



Once the Referee Assignor has officials confirmed for your game they will approve your request and the Status will change from *Pending* to *Approved* and the Coaches and Team Manager from your team will receive an email confirming the game has been approved along with any specific instructions or conditions from the Referee Assignor.

Teams from outside Calgary may ask for the "Sanction Number", they will need this to request their travel permit – in the above example this would be the Reference Code: RFHHEV. The Reference Code will also be in the subject line of the email you receive once the exhibition game has been approved.

Exhibition Game against an out of town team at an out of town arena

NOTE: Requests for exhibition games being played in an arena outside of Calgary do not have to be submitted 48 hours prior to the start of the game however you will need your travel permit before leaving for your game and this will only be generated once your request has been approved. Although the system will accept your request at any time, we recommend 24 hours in advance to allow time for review by your Age Category Governor.

Go to Team Administration > Play an Exhibition Game – you will notice the exhibition games created above are now appearing on the left hand side with the Approved and Pending status.

Enter the game details, you will notice a text box appears for you to type in the name of your opponent, arena and City and boxes with drop down lists appear for you so select your opponent's Branch, Country and Province/State that the game is being played in.

As in the examples above, by agreeing to honour all Hockey Calgary/Zone 9 commitments, you confirm that your participation in this game will not conflict with a league game already scheduled for your team. If you submit a request for a date during the seeding round or regular season prior to the schedule being published, having an approved exhibition game does not ensure your team will not have a league game scheduled that conflicts with the exhibition game. In the event of a conflict, you will have to cancel your exhibition game.

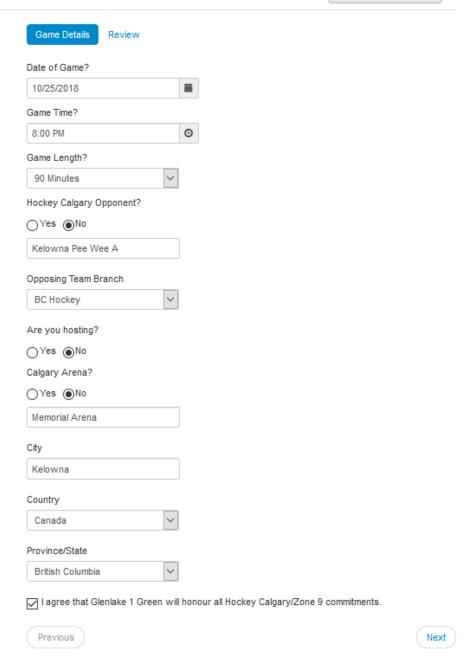
You also do not have the option to select the number of referees requested – they must be organized through the local referee in chief by either your team or the host team.

Home Team Administration Website Content View Infractions Resources

Play an Exhibition Game

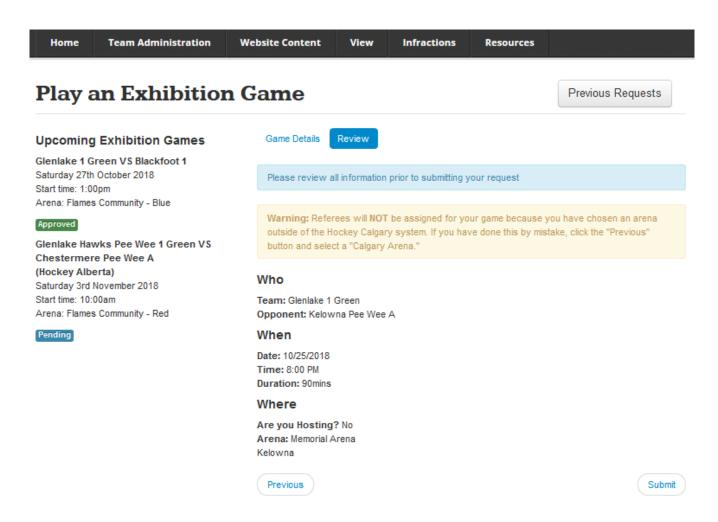
Previous Requests

Upcoming Exhibition Games Glenlake 1 Green VS Blackfoot 1 Saturday 27th October 2018 Start time: 1:00pm Arena: Flames Community - Blue Approved Glenlake Hawks Pee Wee 1 Green VS Chestermere Pee Wee A (Hockey Alberta) Saturday 3rd November 2018 Start time: 10:00am Arena: Flames Community - Red Pending

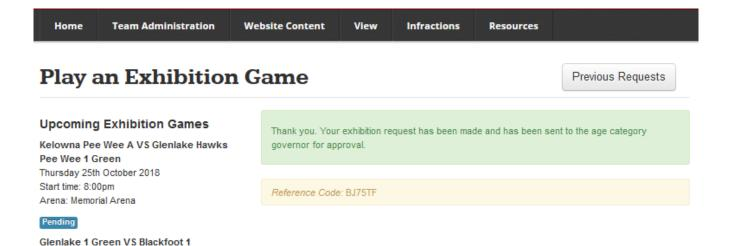


Once all information has been entered, click Next.

Review the information carefully! Once you Submit, your request will be sent electronically your Age Category Governor for their review.

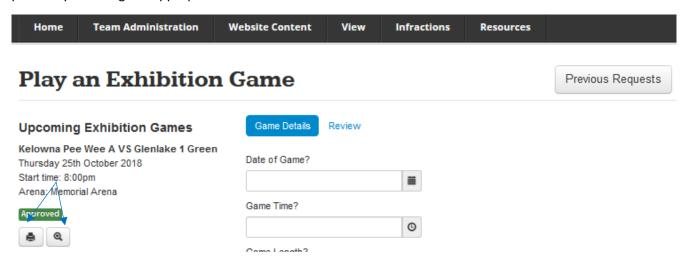


If you have made an error, click Previous to make a change. If all the information is correct, click Submit and the following will appear:



Once the Age Category Governor has approved your game the Status will change from **Pending** to **Approved** and the Coaches and Team Manager from your team will receive an email confirming the game has been approved along with any specific instructions or conditions from the Age Category Governor.

For all approved exhibition games being played in arenas outside Calgary, you can print or view your travel permit by selecting the appropriate icon:



You will also see a notice on your dashboard with a link to your travel permit:

